

FLOORPLANS

BUILDING 1

1 BEDROOM **BUILDING 1**

APARTMENT TYPE 1A LEVEL

PORT DE LA MER La Voile

1 BEDROOM

APARTMENT TYPE 1





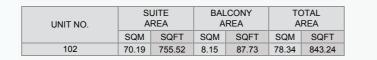








ı	JNIT NO).	_	JITE REA	BALCONY AREA		TOTAL AREA	
			SQM	SQM SQFT		SQFT	SQM	SQFT
202	302	402	70.19	755.52	8.15	5 87.73	78.34 843.	843.24
	502		70.19	755.52	0.15	01.13	70.34	043.24







APARTMENT TYPE 2 BUILDING 1 - LEVEL 1, 2, 3, 4, 5, 6

PORT DE LA MER La Voile

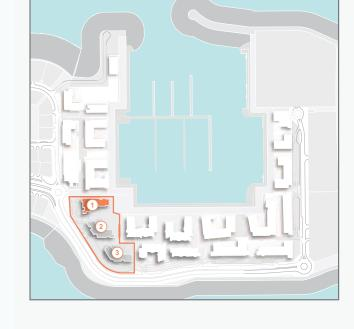
1 BEDROOM APARTMENT TYPE 3A **BUILDING 1** LEVEL





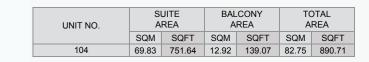






UNIT NO.		SUITE AREA			CONY REA	TOTAL AREA		
			SQM	SQFT	SQM	SQFT	SQM	SQFT
	103		69.38	746.80	6.19	66.63	75.57	813.43
:03	303	403	69.39	746.91	6.20	66.74	75.59	813.64
	503		69.39	746.91	6.19	66.63	75.58	813.54
	602		69.44	747.45	6.20	66.74	75.64	814.18









APARTMENT TYPE 3 LEVEL 2, 3, 4, 5 PORT DE LA MER La Voile

1 BEDROOM BUILDING 1 -

APARTMENT TYPE 4





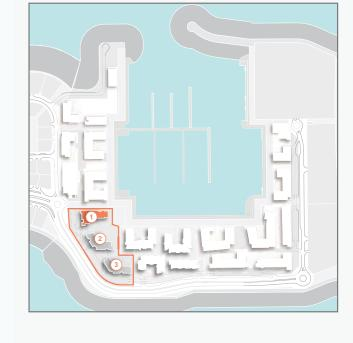


SUITE AREA

AREA







ι	JNIT NO		_	SUITE AREA		BALCONY AREA		OTAL REA
			SQM	SQFT	SQM	SQFT	SQM	SQFT
105	205	305	68.99	742.60	4.57	49.19	73.56	791.79
405	505		00.99	742.00	4.57	49.19	73.50	791.79





APARTMENT TYPE 5 BUILDING 1 - LEVEL 1, 2, 3, 4, 5, 6

PORT DE LA MER La Voile

1 BEDROOM **BUILDING 1**

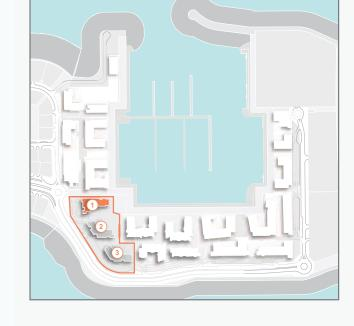
APARTMENT TYPE 6A LEVEL





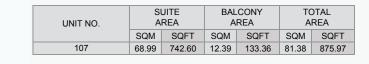






ι	JNIT NO	·.		JITE REA		.CONY REA	TOTAL AREA		
			SQM	SQFT	SQM	SQFT	SQM	SQFT	
	106		68.99	742.60	6.56	70.61	75.55	813.21	
206	306	406	68.99	742.60	6.49	69.86	75.48	812.46	
506	604		00.99	742.00	0.49	09.00	75.40	012.40	







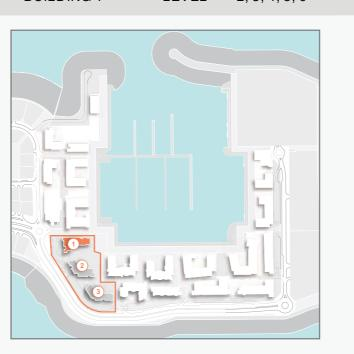


APARTMENT TYPE 6
- LEVEL 2, 3, 4, 5, 6

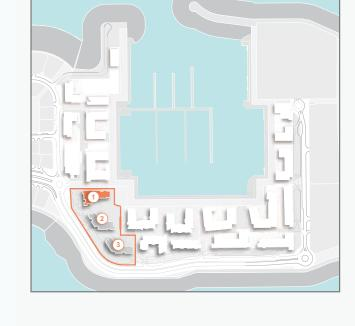
PORT DE LA MER La Voile 1 BEDROOM APARTMENT TYPE 7A
BUILDING 1 - LEVEL 1












ı	UNIT NO			JITE REA		CONY REA	TOTAL AREA	
			SQM	SQFT	SQM	SQFT	SQM	SQFT
207	307	407	68.99	742.60	6.49	69.86	75.48	812.46
507	605		00.99	742.00	0.49	09.00	75.40	012.40









APARTMENT TYPE 7 BUILDING 1 - LEVEL 2, 3, 4, 5, 6

PORT DE LA MER La Voile

1 BEDROOM **BUILDING 1**

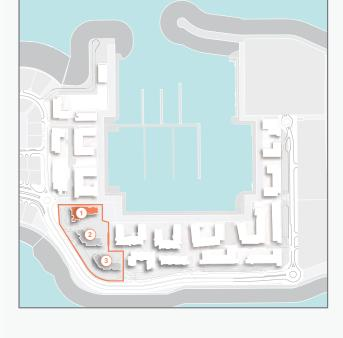
APARTMENT TYPE 8 LEVEL





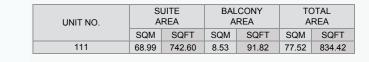






ı	UNIT NO		SUITE AREA			CONY REA	TOTAL AREA		
			SQM	SQFT	SQM	SQFT	SQM	SQFT	
08	308	408	69.50	748.09	4.57	49.19	74.07	797.28	
08	606		69.50	740.09	4.57	49.19	74.07	191.20	








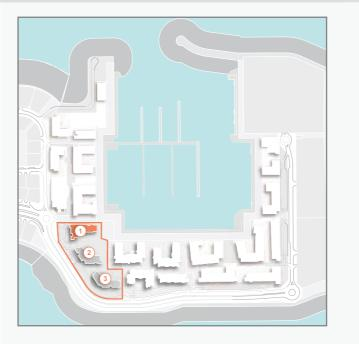


APARTMENT TYPE 9
- LEVEL 5,6

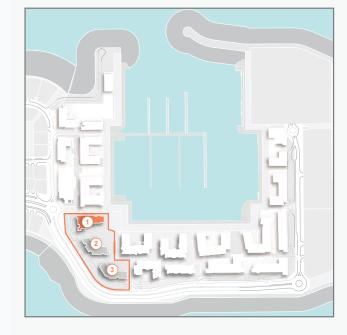
PORT DE LA MER La Voile 2 BEDROOM BUILDING 1

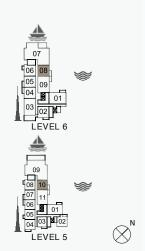
APARTMENT TYPE 1A
- LEVEL 1

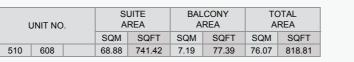




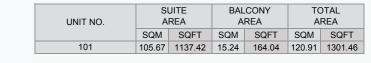
















BALCONY 1,6m X 3.9m

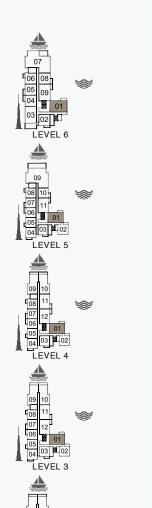
BEDROOM 4.2m x 3.9m

KITCHEN / DINING 3.2m X.2.8m

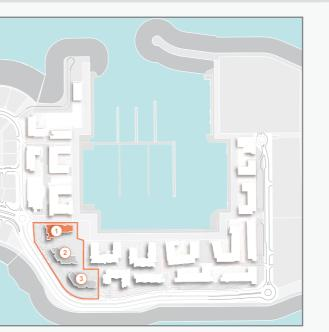
APARTMENT TYPE 1 LEVEL 2, 3, 4, 5, 6 PORT DE LA MER La Voile

2 BEDROOM APARTMENT TYPE 2A **BUILDING 1**

LEVEL

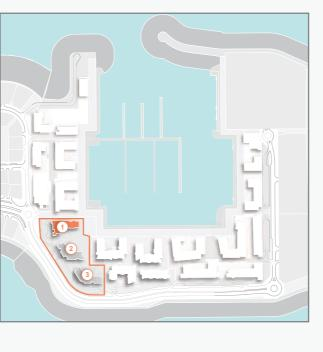




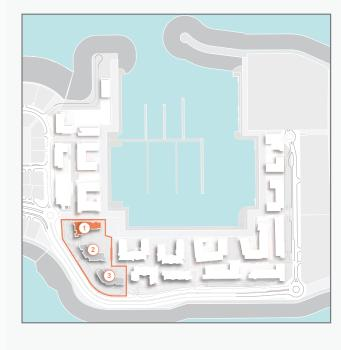


105.67 1137.42 8.53 91.82 114.2 1229.24









UNIT NO.		JITE REA		CONY REA		OTAL REA
	SQM	SQFT	SQM	SQFT	SQM	SQFT
109	131.63	1416.85	51.47	554.02	183.1	1970.87





APARTMENT TYPE 2 LEVEL 2, 3, 4 PORT DE LA MER La Voile

2 BEDROOM **BUILDING 1**

APARTMENT TYPE 3A LEVEL



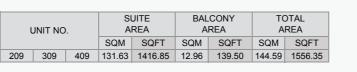














UNIT NO.		JITE REA		CONY REA	TOTAL AREA	
	SQM	SQFT	SQM	SQFT	SQM	SQFT
110	130.40	1403.61	12.96	139.50	143.36	1543.11





APARTMENT TYPE 3
LEVEL 2, 3, 4

PORT DE LA MER La Voile 2 BEDROOM
BUILDING 1 -

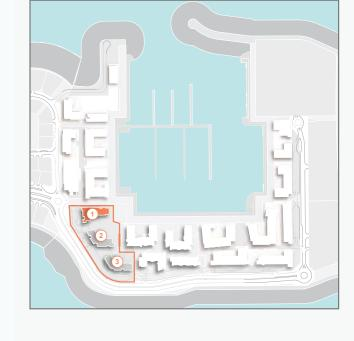
APARTMENT TYPE 4











SQM SQFT SQM SQFT SQM SQFT SQM SQFT 211 311 411 104.31 1122.78 7.19 77.39 111.5 1200.1	ι	JNIT NO		_	JITE REA		CONY REA		OTAL REA
211 311 411 104.31 1122.78 7.19 77.39 111.5 1200.1				SQM	SQFT	SQM	SQFT	SQM	SQFT
	211	311	411	104.31	1122.78	7.19	77.39	111.5	1200.1



ı	JNIT NO			JITE REA		CONY REA	TOTAL AREA		
			SQM	SQFT	SQM	SQFT	SQM	SQFT	
210	310	410	130.40	1403.61	12.96	139.50	143.36	1543.11	





APARTMENT TYPE 5 BUILDING 1 - LEVEL 2, 3, 4, 5, 6

PORT DE LA MER La Voile

2 BEDROOM **BUILDING 1**

APARTMENT TYPE 6 LEVEL



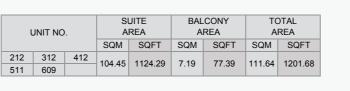








UNIT NO.		JITE REA	BALCONY AREA		TOTAL AREA	
	SQM	SQFT	SQM	SQFT	SQM	SQFT
603	104.92	1129.35	38.06	409.67	142.98	1539.02









4 BEDROOM BUILDING 1 APARTMENT TYPE 1
- LEVEL 5

PORT DE LA MER La Voile 5 BEDROOM
BUILDING 1

APARTMENT TYPE 1

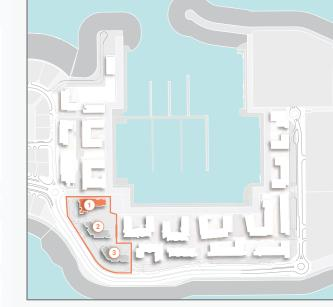
G1 - LEVEL

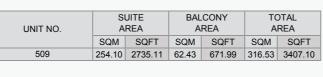


18m X 27m

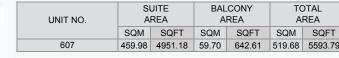


	0 0
	TERRACE 83m x 3 8m
LIVING 8.3m x 6.3m	
MAJLIS PROVISION	LIVING/DINING 8.4m x 5.8m
MAJLIS 4.6m x 3.4m	
BATHROOM 15m x2.7m	KITCHEN 6.6m x 4.7m
	POWDER
	14m×21m
	LAUNDRY MAID'S ROOM BATHROOM
) L	3.4m×1.9m













PORT DE LA MER La Voile







	UNIT NO.	SUITE AREA		BALCONY AREA		TOTAL AREA	
ı		SQM	SQFT	SQM	SQFT	SQM	SQFT
ı	607	459.98	4951.18	59.70	642.61	519.68	5593.79



DISCLAIMER: PLANS, DETAILS AND UNIT ORIENTATION INCLUDED ARE INDICATIVE ONLY AND ARE SUBJECT TO CHANGE BY THE DEVELOPER/SELLER AT ITS SOLE DISCRETION WITHOUT NOTICE AND/OR LIABILITY. ALL IMAGES, INCLUDING FEATURES, FINISHES, FURNISHINGS, VIEW AND SCALE ARE ILLUSTRATIVE ONLY. FINAL AREAS, ORIENTATION, DIMENSIONS, LAYOUT AND MATERIALS MAY DIFFER FROM THOSE STATED