



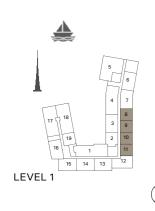
FLOOR PLANS



LA CÔTE BUILDING 2



BATHROOM 2.7m x 1.8m	BEDROOM 42m X3.7m
)	LIVING 4 5m X 4 4m
KITCHEN/DINING 3.2m X 2.9m	TERRACE 1-1811 X S 311
N	



	UNIT NO.		SUITE AREA		BALCONY AREA		TOTAL AREA	
				SQFT	SQM	SQFT	SQM	SQFT
108	109	110	68.83	741	13.23	142	82.06	883
111			68.83	741	12.21	131	81.04	872

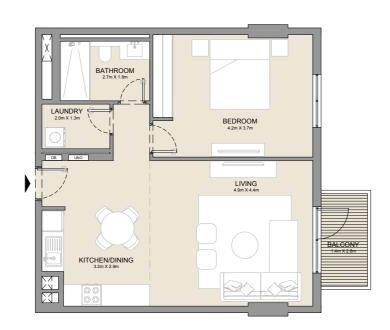


1 BEDROOM APARTMENT TYPE 1
BUILDING 2 - LEVEL 2, 3, 4 & 5



LEVEL 5

LEVEL 3

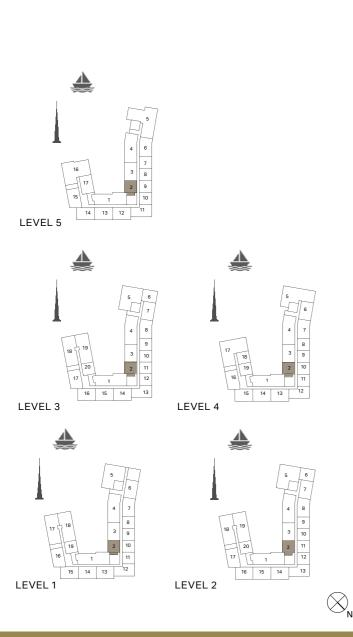


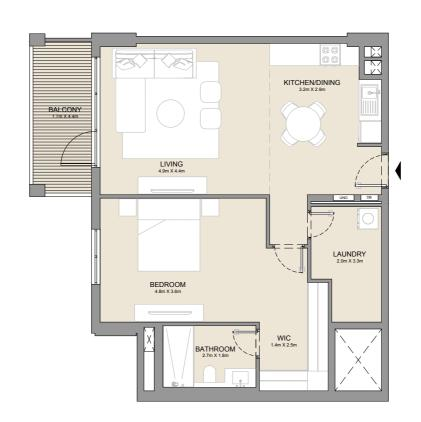
l	UNIT NO.		SUITE AREA		BALCONY AREA		TOTAL AREA	
				SQFT	SQM	SQFT	SQM	SQFT
209	210	211		83 741	4.57	49	73.40	790
212	309	310						
311	312	408	68.83					
409	410	411	00.03	/41				
507	508	509						
510								



LEVEL 4

1 BEDROOM APARTMENT TYPE 2
BUILDING 2 - LEVEL 1, 2, 3, 4 & 5

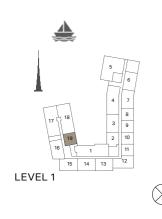




l	UNIT NO.		SUITE AREA		BALCONY AREA		TOTAL AREA	
				SQFT	SQM	SQFT	SQM	SQFT
102	202	302	79.52	79.52 856	8.44	91	87.96	947
402	502		19.52	030	0.44	91	07.90	947



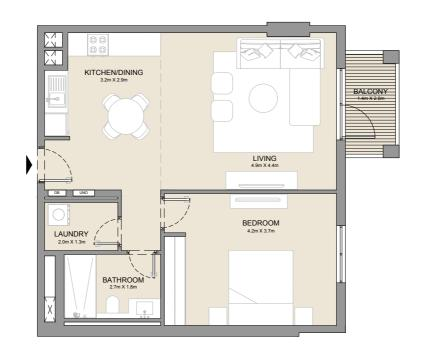
KITCHEN/DINING 3.2m X 2.9m		RACE From
	LIVING 4.9m X 4.4m	
LAUNDRY 2.0m x 1.3m	BEDROOM 4.2m X 3.7m	
BATHROOM 27m x 1.8m		

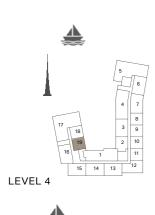



UNIT NO.	I	SUITE AREA		BALCONY AREA		TOTAL AREA	
	SQM	SQFT	SQM	SQFT	SQM	SQFT	
119	69.16	744	12.13	131	81.29	875	




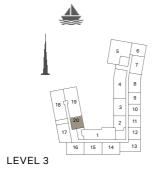
BUILDING 2 LEVEL 2, 3 & 4









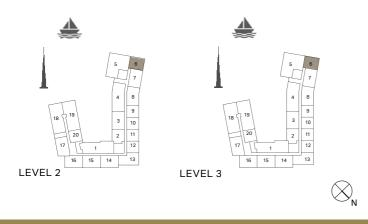


l	UNIT NO.		SUITE AREA		BALCONY AREA		TOTAL AREA	
			SQM	SQFT	SQM	SQFT	SQM	SQFT
220	320 419		69.16	744	4.57	49	73.73	794



LEVEL 2 & 3

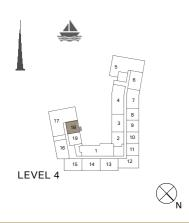




UNIT NO.		1	SUITE AREA		BALCONY AREA		TOTAL AREA	
		SQM	SQFT	SQM	SQFT	SQM	SQFT	
206	306	86.24	928	4.57	49	90.81	977	

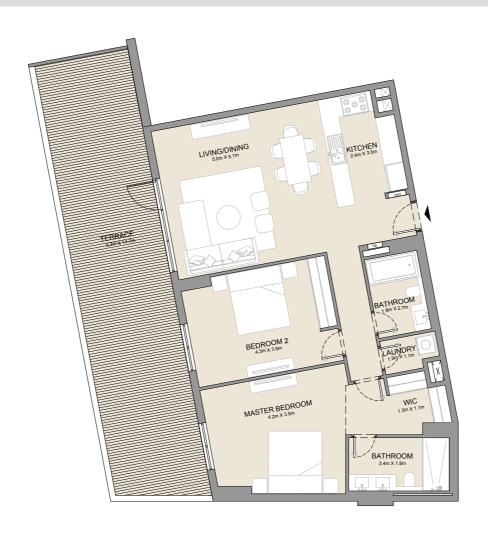


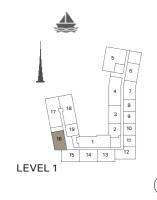




UNIT NO.	SUITE AREA		BALCONY AREA		TOTAL AREA	
	SQM	SQFT	SQM	SQFT	SQM	SQFT
418	68.47	737	4.57	49	73.04	786



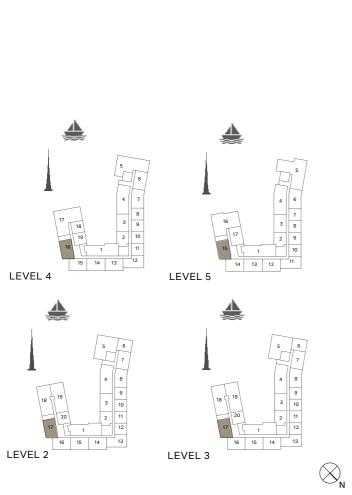


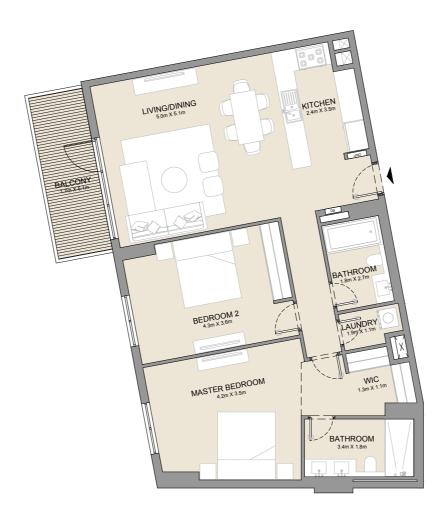


UNIT NO.	SUITE AREA		BALCONY AREA		TOTAL AREA	
	SQM	SQFT	SQM	SQFT	SQM	SQFT
116	111.67	1202	52.18	562	163.85	1764



BUILDING 2 - LEVEL 2, 3, 4 & 5



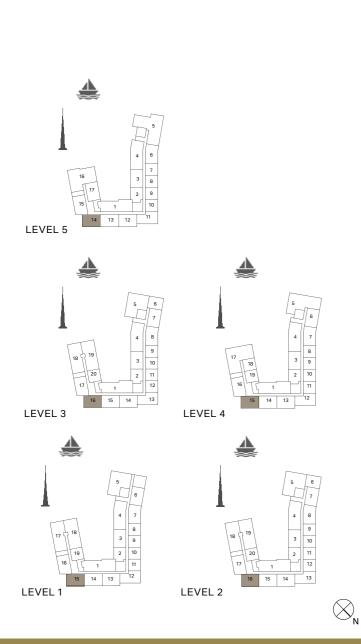


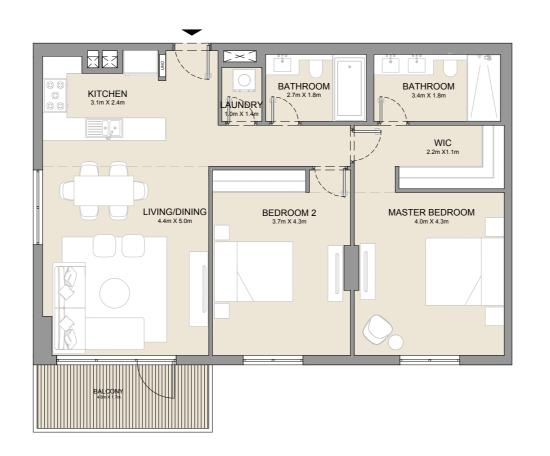
U	UNIT NO.			SUITE AREA		BALCONY AREA		ΓAL EA
				SQFT	SQM	SQFT	SQM	SQFT
217	317	416	111.67 1202	0.75	105	121.42	1207	
515			111.07	1 1202	9.73	103	121.42	1307



BUILDING 2

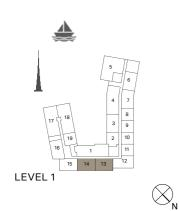
DING 2 - LEVEL 1, 2, 3, 4 & 5

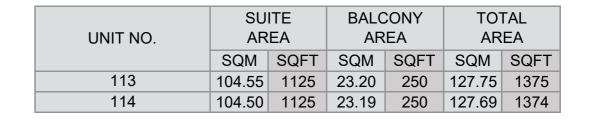




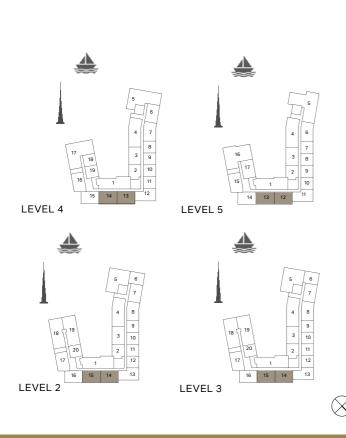
ι	JNIT NO) <u>.</u>	SUITE AREA		BALCONY AREA		TOTAL AREA	
			SQM	SQFT	SQM	SQFT	SQM	SQFT
115	514		104.75	1128	8.81	95	113.56	1222
216	316	415	104.76	1128	8.81	95	113.57	1222

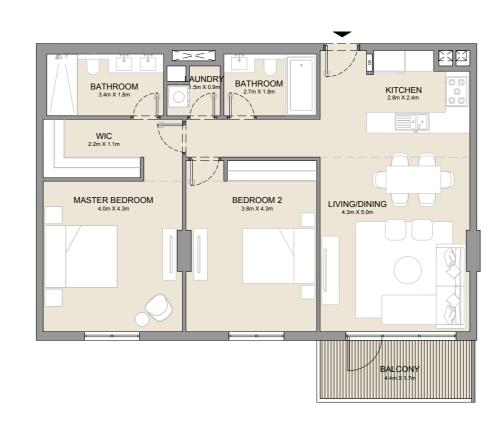








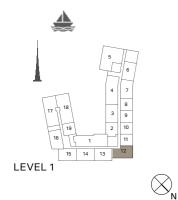




UNIT NO.		SUITE AREA		BALCONY AREA		TOTAL AREA		
		SQM	SQFT	SQM	SQFT	SQM	SQFT	
214	314	413	104.55	1125	8.44	91	112.99	1216
512			104.55	1123	0.44	91	112.99	1210
215	315	414	104.50	1125	8.44	91	112.94	1216
513			104.50	1123	0.44	91	112.94	1210

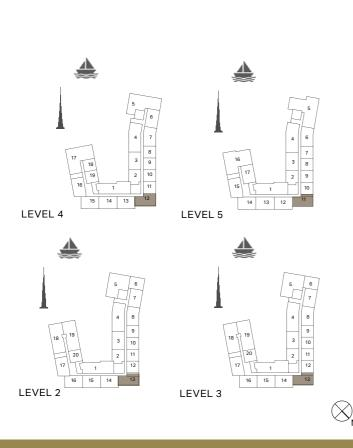


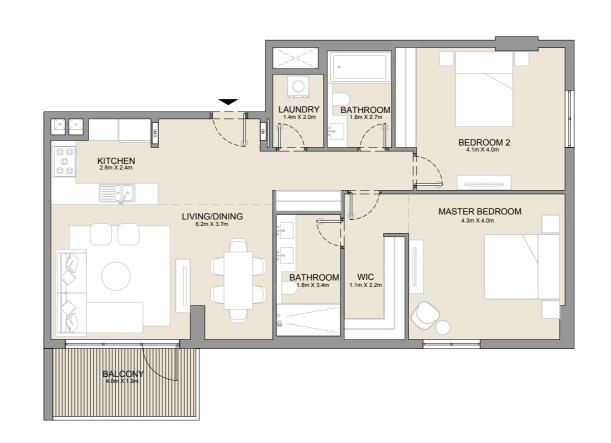




UNIT NO.	SUITE AREA		BALCONY AREA		TOTAL AREA	
	SQM	SQFT	SQM	SQFT	SQM	SQFT
112	108.44	1167	15.84	171	124.28	1338

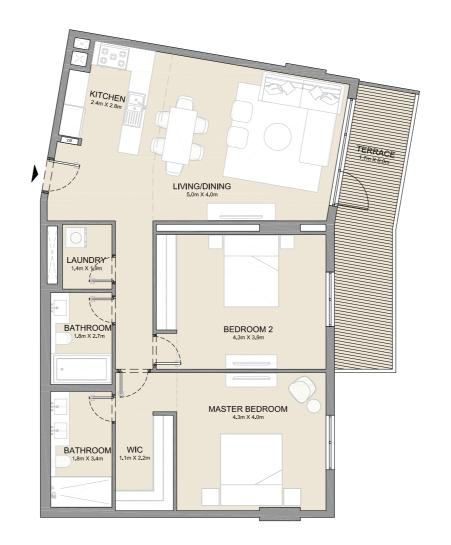


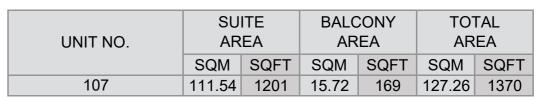


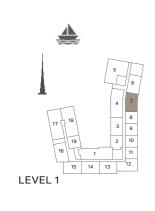


UNIT NO.		SUITE AREA		BALCONY AREA		TOTAL AREA		
		SQM	SQFT	SQM	SQFT	SQM	SQFT	
213	313	412	108 44	1167	8.66	93	117.10	1260
511			100.44	1107	0.00	93	117.10	1200





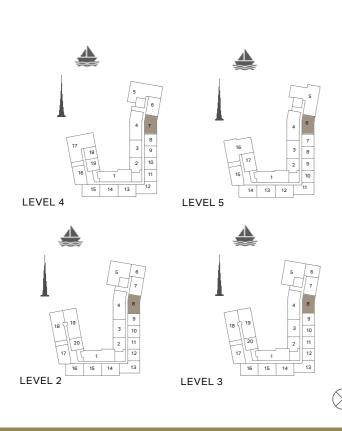


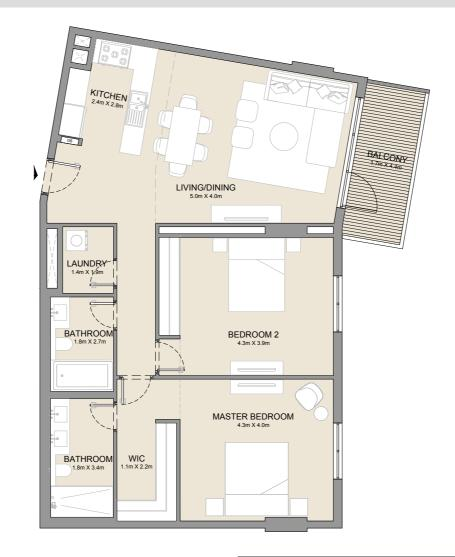




BUILDING 2

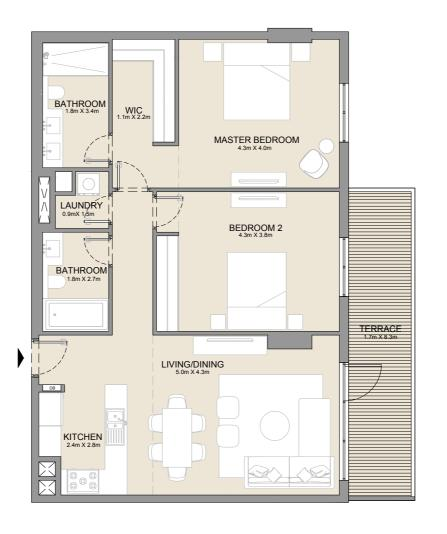
LEVEL 2, 3, 4 & 5



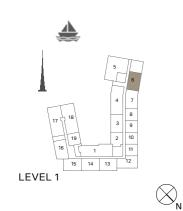


UNIT NO.		SUITE AREA		BALCONY AREA		TOTAL AREA		
		SQM	SQFT	SQM	SQFT	SQM	SQFT	
208	308	407	111.54	1201	8.43	91	119.97	1291
506			111.54	1201	8.53	92	120.07	1292




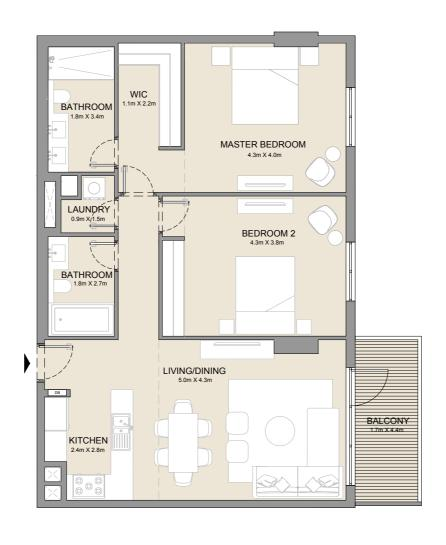


UNIT NO.	SUITE AREA		BALCONY AREA		TOTAL AREA	
	SQM	SQFT	SQM	SQFT	SQM	SQFT
106	104.50	1125	15.75	170	120.25	1294







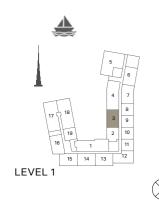


UNIT NO.			SUITE AREA		BALCONY AREA		TOTAL AREA	
		SQM	SQFT	SQM	SQFT	SQM	SQFT	
207	307	406	104.50	1125	8.44	91	112.94	1216



LEVEL 2

	MASTER BEDROOM 4.3m x 4.0m
	BEDROOM 2
	4.3m X 3.8m
	BATHROOM 1.8m x 2.7m
	LIVING/DINING 5.0m X 4.3m
TERRACE 1.7m X 8.3m	KITCHEN
	24m X 2.8m



UNIT NO.	SUITE AREA		BALCONY AREA		TOTAL AREA	
	SQM	SQFT	SQM	SQFT	SQM	SQFT
103	103.72	1116	15.75	170	119.47	1286

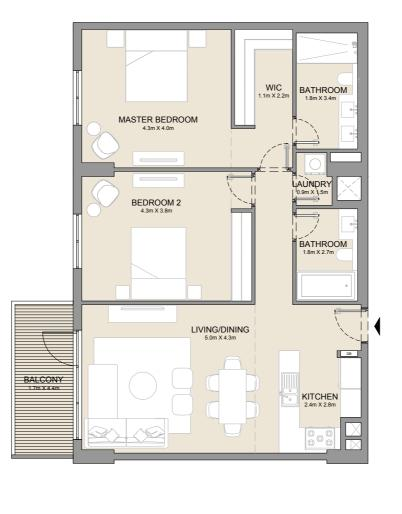


2 BEDROOM A

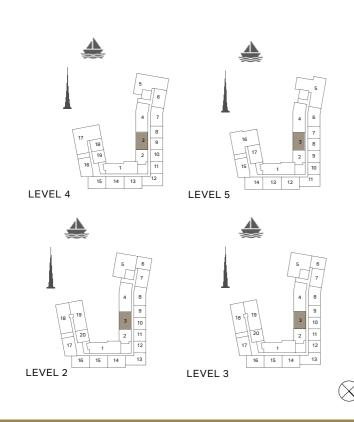
APARTMENT TYPE 7

BUILDING 2

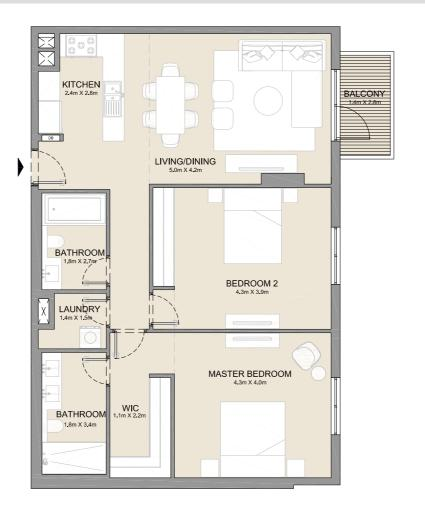
LEVEL 2, 3, 4 & 5

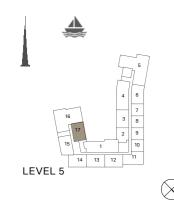


UNIT NO.		SUITE AREA		BALCONY AREA		TOTAL AREA		
		SQM	SQFT	SQM	SQFT	SQM	SQFT	
203	303	403	103.72	1116	0 11	91	112.16	1207
503			103.72	1110	0.44	91	112.10	1207










UNIT NO.	SUITE AREA		BALCONY AREA		TOTAL AREA	
	SQM	SQFT	SQM	SQFT	SQM	SQFT
517	105.13	1132	4.57	49	109.70	1181







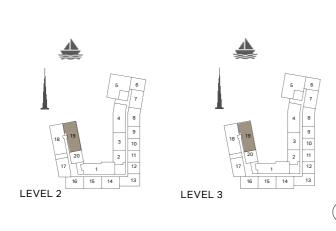
UNIT NO.	SUITE AREA		BALCONY AREA		TOTAL AREA	
	SQM	SQFT	SQM	SQFT	SQM	SQFT
118	180.05	1938	38.45	414	218.50	2352





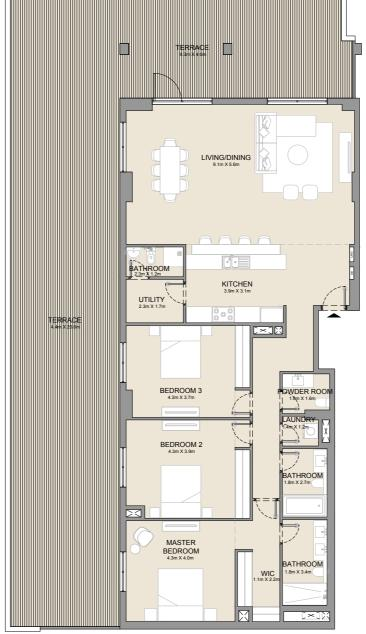
3 BEDROOM APARTMENT TYPE 1
BUILDING 2 - LEVEL 2 & 3





UNIT NO.		SUITE AREA		BALCONY AREA		TOTAL AREA		
		SQM	SQFT	SQM	SQFT	SQM	SQFT	
219	319		180.04	1938	21.56	232	201.60	2170



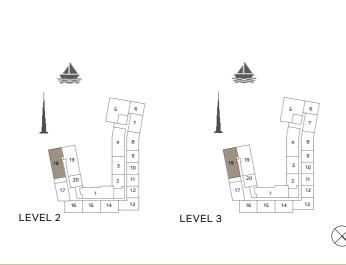




UNIT NO.	SU AR	11.7	BALC AR		TOTAL AREA	
	SQM	SQFT	SQM	SQFT	SQM	SQFT
117	180.34	1941	155.94	1679	336.28	3620



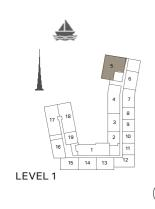




UNIT NO.		SUITE AREA		BALCONY AREA		TOTAL AREA		
		SQM	SQFT	SQM	SQFT	SQM	SQFT	
218	318		180.33	1941	21.56	232	201.89	2173



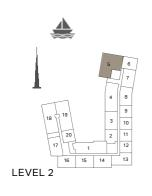


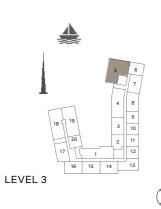






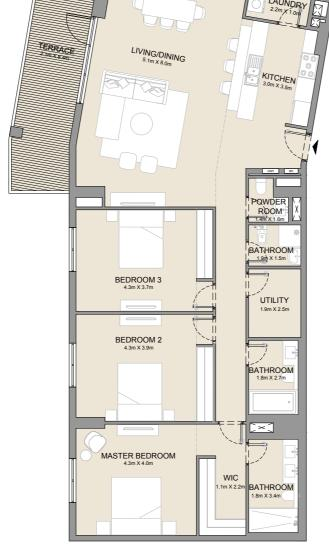






UNIT NO.		SUITE AREA		BALCONY AREA		TOTAL AREA		
		SQM	SQFT	SQM	SQFT	SQM	SQFT	
205	305		204.72	2204	21.16	228	225.88	2431

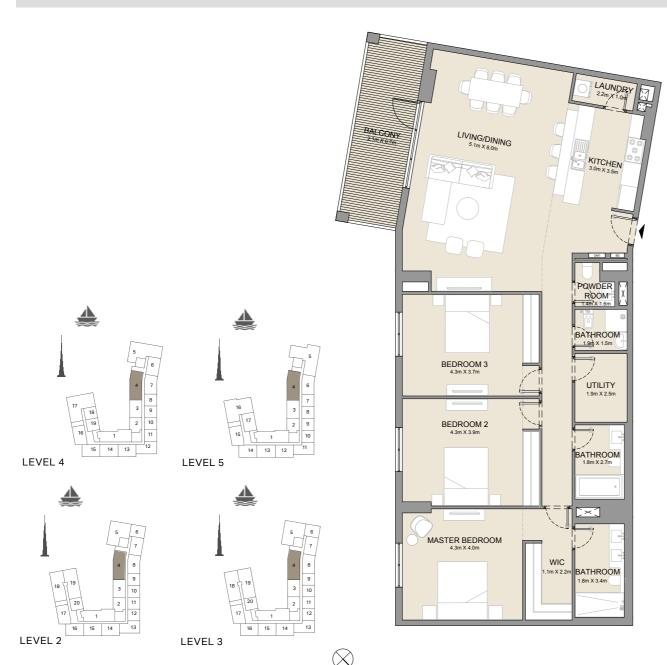




UNIT NO.	SUITE AREA		BALCONY AREA		TOTAL AREA	
	SQM	SQFT	SQM	SQFT	SQM	SQFT
104	169.38	1823	19.87	214	189.25	2037

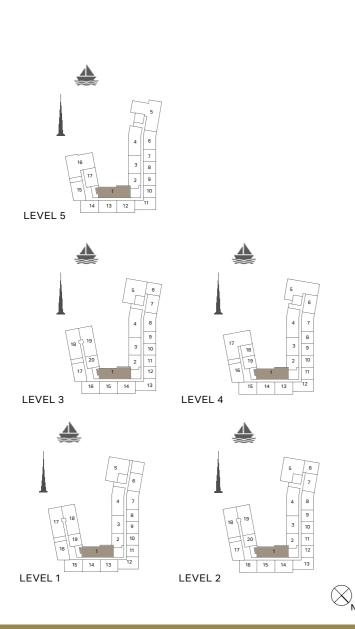


BUILDING 2 - LEVEL 2, 3, 4 & 5



l	UNIT NO.		SUITE AREA		BALCONY AREA		TOTAL AREA	
				SQFT	SQM	SQFT	SQM	SQFT
204	304	404	160 34	1823	15.58	168	184.92	1990
504			109.54	1023	13.30	100	104.92	1990








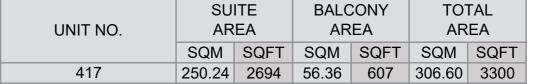
UNIT NO.		SUITE AREA		BALCONY AREA		TOTAL AREA		
			SQM	SQFT	SQM	SQFT	SQM	SQFT
101	201	301	182.16	1961	26.96	290	209.12	2251
401	501		182.16	1961	20.90	290	203.12	2231



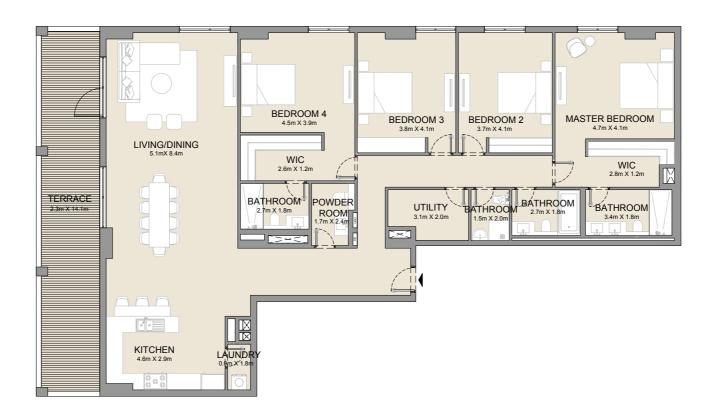


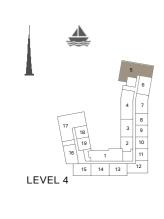


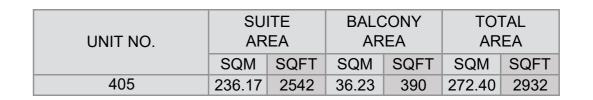






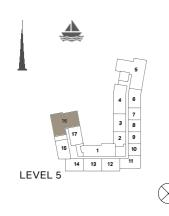












UNIT NO.	SUITE AREA		BALCONY AREA		TOTAL AREA	
	SQM	SQFT	SQM	SQFT	SQM	SQFT
516	241.46	2599	53.16	572	294.62	3171

